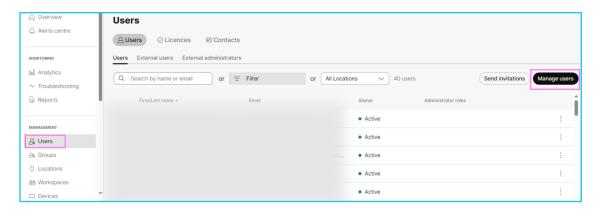
Add and modify your users



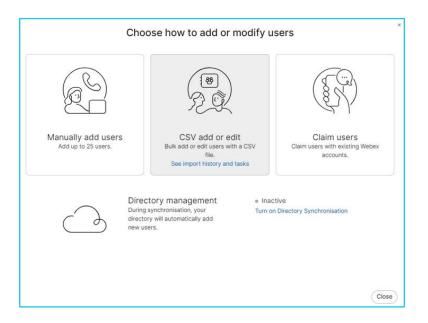
Site administrators can add and modify users from Webex Control Hub.

Add a user in Webex Flex/Enterprise license environment.

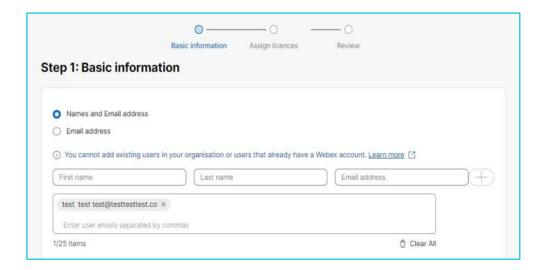
- 1. Login to Webex Control Hub, using the advanced credentials.
- 2. Locate your organisation and launch Webex Control Hub.
- 3. Go to Users menu, on the left.
- 4. Click Manage users.



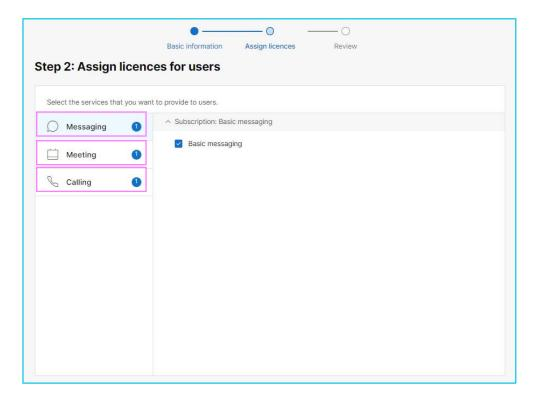
5. Select to add users manually or by uploading the details in a CSV file.



6. Select **Name** and **email address** option and enter basic information.

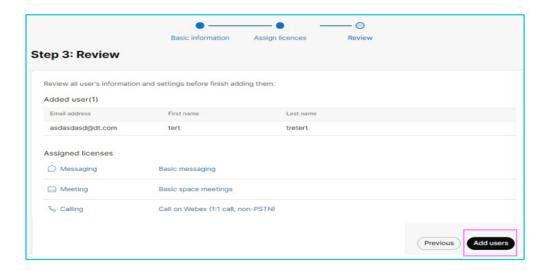


7. Assign licenses for users and click **Next**.



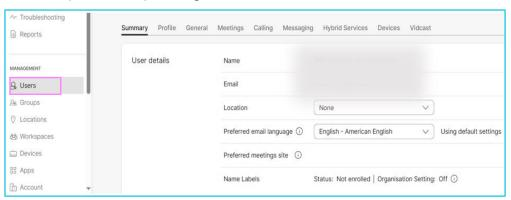
Note: For Webex Calling, you will have to add the number or the extension to the user and complete the creation.

8. On the review page, click Add users.



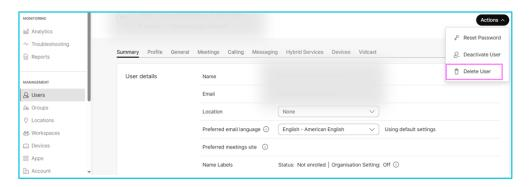
Modify an already created user.

Click on user's name from the users list on Webex Control Hub and make any necessary changes.



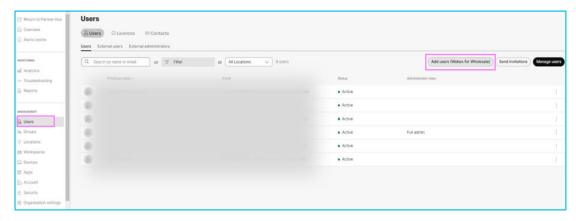
Delete a user.

Click on the user, go to **Actions**, and select **Delete user** from the drop-down menu. This will automatically free up the assigned licenses, devices, or phone numbers.

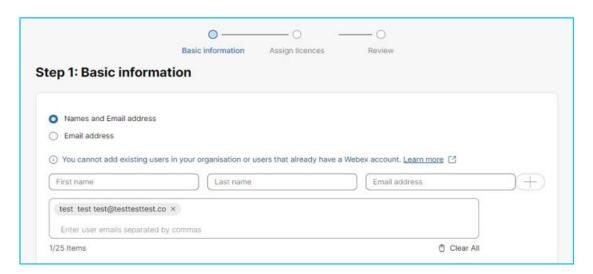


Add a user in Webex Wholesale environment.

- 1. Login to Webex Control Hub, using the advanced credentials.
- 2. Locate your organisation and launch Webex Control Hub.
- 3. Go to Users menu, on the left.
- 4. Click Add users (Webex for Wholesale).



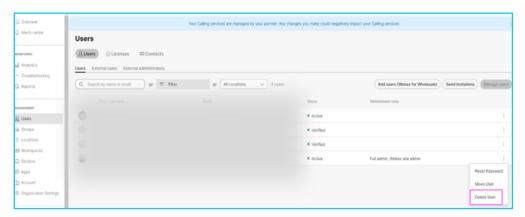
5. Select **Name** and **email address** option and enter basic information.



- 6. Assign service from the Package dropdown.
- Webex Meetings for Meetings only service.
- Webex Calling for Calling only service.
- Webex Suite for Meetings and Calling as well.

7. Once done, add the number and the extension to the user.

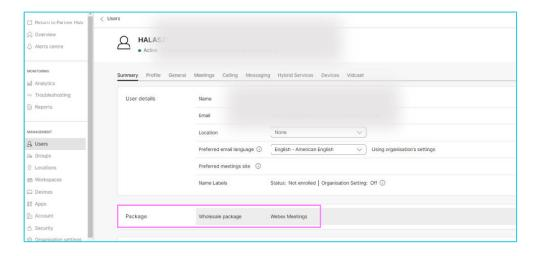
Delete a User



1. Click on the 3 dots in front of the user and select **Delete user**.

Change or add a package.

- 1. If an account is already set On Users menu, select an account to Modify.
- 2. On the Summary tab, select Wholesale package and change as required.



Learn more!

- Manage Webex Meetings Users in Webex Control Hub>
- Configure and manage your Webex Calling users>

Discover more at the <u>BT Support Centre ></u>

